Technical sheet:

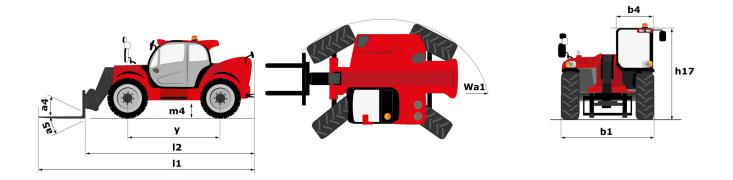
MHT 10200 ST5






Capacities	Metric
Max. capacity	19999 kg
Load centre of gravity	c 600 mm
Max. lifting height	9.70 m
Max. outreach	r1 5.40 m
Weight and dimensions	
Overall length	l1 7.90 m
Unladen weight (with forks)	26850 kg
Ground clearance	m4 0.41 m
Wheelbase	y 3.75 mm
Length to face of forks	12 6.70 m
Overall width	b1 2.52 m
Overall height	h17 2.97 m
Overall cab width	b4 0.95 m
Tilt-down angle	a5 105 °
Tilt-up angle	a4 12 °
External turning radius (over tyres)	Wa1 5.75 m
Forks length / width / section	1/e/s 1200 mm x 200 mm / 80 mm
Frame levelling corrector	a9 10 °
Wheels	45
Standard tyres	16.00 R25
Number of front wheels / rear wheels	2/2
Drive wheels (front / rear)	2/2
, ,	2 wheel steer, 4 wheel steer, Crab mode
Steering mode	Z wheel steer, 4 wheel steer, Crab mode
Engine Engine brand	Yanmar
•	
Engine norm	Stage V / Tier 4 4TN107FTT-6SMU2
Engine model	4 - 4567 cm ³
Number of cylinders / Capacity of cylinders	
I.C. Engine power rating / Power (kW)	211 Hp / 155 kW
Max. torque / Engine rotation	805 Nm@1500 rpm
Engine cooling system	Water
Number of batteries	2
Battery / Batteries capacity	12 V / 120 Ah
Transmission	
Transmission type	Hydrostatic
Number of gears (forward / reverse)	2/2
Max. travel speed	25 km/h
Parking brake	Automatic negative parking brake
Service brake	Oil-immersed multi-discs braking on front & rear a
Hydraulics	
Hydraulic pump type	Load sensing pump
Hydraulic flow - Pressure	275 I/min - 350 bar
Tank capacities	
Engine oil	13
Hydraulic oil	290 l
Fuel tank	315 I
Diesel Exhaust fluid (AdBlue® type)	241
Miscellaneous	
Safety cab homologation	ROPS - FOPS cab (level 2)
Controls	JSM

MHT 10200 ST5 - Dimensional drawing




MHT 10200 ST5 - Load chart


Machine on tyres with forks LC 600 mm Metric




Machine on tyres with forks LC 1200 mm Metric




Machine on tyres with jib Metric




Machine on tyres with tyre handler TH (Metric)



Machine on tyres with cylinder handler CH (Metric)



Machine on tyres with winch Metric







Siège Social 430 rue de l'Aubinière - 44150 Ancenis Cedex - France Tel: +33(0)2 40 09 10 11 - Fax: +33 (0)2 40 09 10 97 www.manitou.com



This brochure describes versions and configuration options for Manitou products which may be fitted with different equipment. The equipment described in this brochure may be standard, optional or not available depending on version. Manitou reserves the right to change the specifications shown and described at any time and without prior warning. The manufacturer is not liable for the specifications given. For more information, contact your Manitou dealer. Non-contractual document. Product descriptions may differ from actual products. List of specifications is not comprehensive. The logos and visual identity of the company are the property of Manitou and may not be used without authorisation. All rights reserved. The photos and diagrams contained in thisbrochure are provided for information only.

MANITOU BF SA - Limited company with board of directors - Share capital: 39,668,399 euros - 857 802 508 RCS Nantes